

Series 3 - Access Body - Part #1290 Insert Top / Bottom Cover - Part #1292 Insert End Cover - Part #1696 Kit Designation - K1290/92/96

Features & Benefits

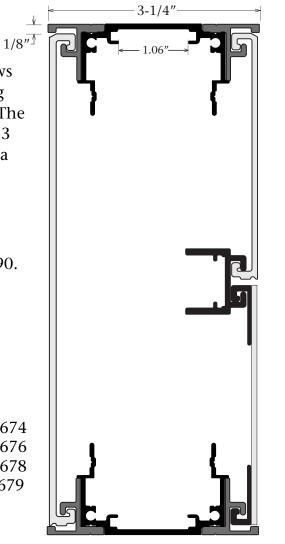
The Series 3 Insert Panel System allows for a concealed divider system; giving you a clean interchangeable system. The frame can integrate with any of the 13 post options below. It is available in a Mill Finish.

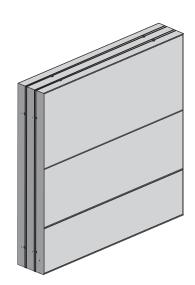
Answers to FAQ's

- Recommended panel thickness for the Aluminum Insert Adaptor is .090.
- Recommended panel thickness for the Plastic Insert Adaptor is .090.
- Add 5/16" to the bodies height to allow for the panels to fit.
- Maximum internal support 1"

Optional Items

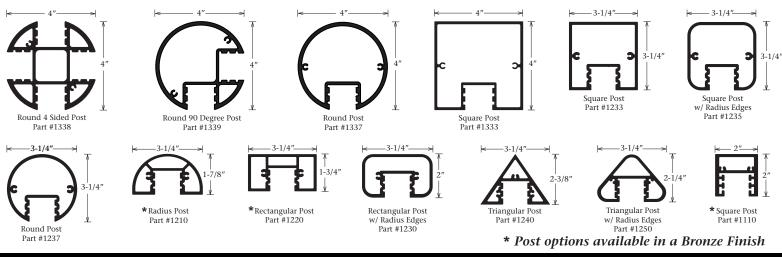
- 8" Aluminum Insert Panel Part #1674
- 6" Aluminum Insert Panel Part #1676
- 4" Aluminum Insert Panel Part #1678
- Aluminum Insert Adaptor Part #1679
- Plastic Insert Adaptor Part #1689







13 Post Options



For further assistance please contact SignComp

Toll Free (877) 784-0405 Phone (616) 784-0405 Fax (616) 784-0411 signcomp@signcomp.com

02-09-17